Check for updates

OPEN ACCESS

EDITED BY Paitoon Pimdee, King Mongkut's Institute of Technology Ladkrabang, Thailand

REVIEWED BY Freddy Marín-González, Costa University Corporation, Colombia Hamid Keshavarz, Shahid Beheshti University, Iran

*CORRESPONDENCE Ismail Mohamed Ali ⊠ ismail15@simad.edu.so

RECEIVED 12 February 2024 ACCEPTED 24 April 2024 PUBLISHED 07 June 2024

CITATION

Ali IM, Mohamed MA and Ahmed YA (2024) WhatsApp groups: the Nexus between retention, reciprocity, and user satisfaction. *Front. Educ.* 9:1385278. doi: 10.3389/feduc.2024.1385278

COPYRIGHT

© 2024 Ali, Mohamed and Ahmed. This is an open-access article distributed under the terms of the Creative Commons Attribution License (CC BY). The use, distribution or reproduction in other forums is permitted, provided the original author(s) and the copyright owner(s) are credited and that the original publication in this journal is cited, in accordance with accepted academic practice. No use, distribution or reproduction is permitted which does not comply with these terms.

WhatsApp groups: the Nexus between retention, reciprocity, and user satisfaction

Ismail Mohamed Ali¹*, Mohamud Ahmed Mohamed² and Yahye Abukar Ahmed¹

¹Faculty of Computing, SIMAD University, Mogadishu, Somalia, ²Faculty of Management Science, SIMAD University, Mogadishu, Somalia

High dropout rates in higher education pose a significant challenge, prompting a need for effective retention strategies. Research shows promoting students' engagement as key factor in retention. This is most effectively nurtured through regular activities that explicitly connect to academic goals and involve all students. This study proposes to investigate the role of reciprocity which involves the exchange of knowledge and resources on the basis of mutual benefits, and considers WhatsApp groups as an interactive medium for connecting and sharing. Data from an online questionnaire of 309 university students was used to test the research model. Data analysis was performed using the partial least squares method. The findings revealed that that information quality (IQ) and service quality (SERQ) exert a positive influence on satisfaction (SAT), while system quality (SQ) does not. Similarly, reciprocity has a positive influence on both SAT and intention to stay (INTENT). Moreover, our study reaffirmed the established positive relationship between SAT and INTENT. Online platforms like WhatsApp groups, supported by reciprocity and a higher quality of contents and services, can promote satisfaction and knowledge sharing among students, ultimately addressing the challenge of student retention in higher education.

KEYWORDS

intention to stay, information quality, system quality, reciprocity, service quality, satisfaction, retention, a sense of belonging

1 Introduction

Our daily lives are being revolutionized by mobile application. Commencing in 2004, the rise of the internet, particularly with the advent of the Internet with web 2.0, epitomized by platforms like, YouTube, Facebook, Twitter, etc., ushered in a new paradigm of individual and social life. This shift has enabled a myriad of online interactions, including microblogging, collaborative projects, social networking chats, and virtual communities, voice-over-IP talk, and mobile instant messaging (Kaplan and Haenlein, 2010; So, 2016; Ali et al., 2017; Chugh and Joshi, 2020). This trend shows no signs of slowing down, with studies predicting 5.7 billion mobile users globally by 2025 (Li et al., 2023).

The incorporation of mobile instant messaging in educational settings has been around over a decade (Bakker et al., 2007; Quan-Haase, 2008). Beyond familiar lecture halls, mobile devices are used for online interactions such as discussions and knowledge sharing (Ujakpa et al., 2018), learner participation (Rambe and Bere, 2013), and cooperative learning (Yuan and Wu, 2020). Similarly, short message service (SMS), online forums, mobile instant messaging, chat applications are classified as collaborative learning tools (Peramunugamage

et al., 2023). For a particular interest, mobile instant messaging systems capture the attention of Generation Z. It is fast, free, and less disturbing to the users (Quan-Haase, 2008; Hou, 2015), classified as quasi-synchronous communication – both synchronous and asynchronous (So, 2016), and enriched by exchanges of voice, text, and video communication as well as emotional stickers (Huang and Lin, 2023). The combination of such text and emoticon communication brings playfulness to our interactions (Hsieh and Tseng, 2017). Modern examples of instant messaging software include the WeChat, iMessage, Line, Kik, Viber, Snapchat, Telegram, and WhatsApp (Figueroa Jacinto and Arndt, 2018; Li et al., 2023).

The quest for instant and convenient communication has fueled the development of numerous tools, but few have achieved the ubiquity and impact of WhatsApp, the world's leading instant messaging tool (Suárez-Lantarón et al., 2022), and the third largest social media tool after Facebook and YouTube, according to Forbes (Frobes.com). WhatsApp is a mobile application (as well as a desktop application) that runs on almost all modern devices and operating systems (Bouhnik and Deshen, 2014; Figueroa Jacinto and Arndt, 2018; Gazit and Aharony, 2018). Studies underline WhatsApp's expanding influence in various spheres, including facilitating smooth school-to-work transition (Pimmer et al., 2019, 2021), promoting social presence (Robinson et al., 2015), enhancing communication (Ujakpa et al., 2018), information sharing (Luaran et al., 2016), and in teaching and learning (Enakrire and Kehinde, 2022).

The use of WhatsApp for an educational purpose stems from the formation of "groups-students alone or including the teacher" (Suárez-Lantarón et al., 2022), where members of the group seamlessly exchange digital resources, with live discussions and online meetings (Enakrire and Kehinde, 2022). This sets the stage for understanding WhatsApp's impact on education, which unfolds into two key areas: its direct use in learning, and the positive outcomes it fosters (Iranmanesh et al., 2022). Its direct use in education is exemplified by the provision of learning resources, enhanced student-teacher interaction, learning beyond traditional classrooms, and collaboration among students. The outcomes include increased student creativity, enhanced language skills in terms of vocabulary and writing, and the encouragement of project-based learning. Other forms of outcomes also involve improving academic performance (Afful and Akrong, 2020) and a sense of belonging to the learning institution (Pedler et al., 2022; Thompson, 2022; Crawford et al., 2024).

Studies signify that quality factors such as information quality, social usefulness and trust remarkably enhance student satisfaction and thereby their loyalty to university (Iranmanesh et al., 2022). Similarly, group importance, subject quality, and usage feature as key drivers in their participation (Gazit and Aharony, 2018). Ahmad et al. (2023) highlighted the significance of usefulness, ease of use, technology acceptance and being an active WhatsApp member. Elsewhere, "System quality, information quality, and service quality all have a positive influence on student's perceived satisfaction" (Al-Fraihat et al., 2020), while satisfaction was widely recognized as a key predictor of students' retention (Schertzer and Schertzer, 2004; Arizzi et al., 2020).

Students intention to remain at the university is measured in terms of return rates from one year to another throughout the educational journey (Addison and Williams, 2023). Keeping students enrolled and maximizing their learning experience are two driving forces in higher learning institutions (Tight, 2020). Studies reveal a clear link between belonging and students' engagement, and their intention to stay at the university

(Hausmann et al., 2007; Gillen-O'Neel, 2021; Pedler et al., 2022). Other studies demonstrated the reciprocal effects of both students-school interaction (Bean and Kuh, 1984; Kim and Sax, 2017), and school-to-school collaboration (Wu et al., 2024) on learning outcomes. Not only institutions, students among themselves can also foster inclusivity and connection by welcoming newcomers, organizing social events, and reciprocal connection.

Reciprocity, grounded in the exchange of social support (Bowling et al., 2005), encourages knowledge sharing where participants mutually benefit and learn from each other (Aslam et al., 2013). Embracing a reciprocal approach to information sharing is likely to encourage sustained retention, given availability of a ubiquitous messaging platform such as WhatsApp. The use of informal WhatsApp groups for academic purposes is relatively understudied (Lakmali et al., 2021). Based on elaborations made above, the present study serves to answer the following questions:

- What are the impacts of WhatsApp groups on student satisfaction and their intention to stay at the university?
- What is the role of reciprocity in enhancing student satisfaction and student retention

The contribution of this study is 4-fold: (i) investigating the potential to promote student retention by leveraging satisfaction and reciprocity within WhatsApp groups, (ii) examining WhatsApp groups' quality through DM model theory, (iii) Evaluating students' satisfaction from the unique perspective of its relationship with reciprocity, (iv) proposing a research model and laying the groundwork for future research.

The following sections detail the structure of this article. Section 2 introduces the conceptual model, Section 3 presents the hypotheses, Section 4 describes the methodology, Section 5 presents the results, Section 6 discusses the findings, and Section 7 concludes the study.

2 The conceptual model

A key perspective embraced by both "Computer-mediated communication (CMC) and social software research" is the socio-technical approach (Hong et al., 2013). The socio-technical perspective views information systems (IS) as a complex interplay between people, their environment, and the system's technical components (Whitworth and De Moor, 2003). From connectivism theory's point of view, learning is conducted through formation of networks within learning community (Siemens, 2007), and is actuated by learners connecting to this network (Goldie, 2016). In this regard, members of the same learning communities can consciously collaborate on the basis of mutual aid (Fernandes-Jesus et al., 2021). The concept of mutual aid was originally coined by Kropotkin (1902).

Several studies, including (e.g., Whitworth and De Moor, 2003; Campbell, 2008), emphasize the reciprocal relationships between "users, the social environment, and technology as key factors for successful social software adoption." Sugden (1984) highlighted that individuals have obligations toward members of any group from which they derive benefits. Such reciprocal membership challenges traditional power structures and promotes mutual understanding and respect (Dominguez, 2023). Reciprocity is essential for fostering effective knowledge sharing in online communities (Zhang et al., 2021), and fostering their overall satisfaction (Cheung et al., 2013). This importance of user satisfaction is further underscored by its pivotal position in the influential DeLone and McLean (DM) IS theory (Pang et al., 2020).

The DM IS theory, conceived by its eponymous authors in their quest for independent variables driving information system success (DeLone and McLean, 1992), originally comprised six constructs. Subsequent refinements integrated the service quality dimension, solidifying the centrality of user satisfaction and user intention in the model's assessment of information system effectiveness (DeLone and McLean, 2003). Also, organizational impact and individual impact have been conceptualized into net benefits. The updated model consisted the following six variables: "Information, system, and service quality; intention to use; user satisfaction; and net benefits" (Urbach and Müller, 2012).

The theory has been applied to various contexts, including social media systems. For example, study conducted by Hong et al. (2013), signify the strong impact of systems quality on user's intention to use instant messaging systems. Similarly, system quality and service quality are conceptualized into the context of user loyalty with mobile instant messaging (Tang and Lee, 2015). In our context, we investigate the influence of system quality, information quality, and service quality on student satisfaction which in turn leads to their intention to remain enrolled. We further propose that sustained satisfaction and student retention are fostered by reciprocal relationships, generating net benefits for both students and the university. Our proposed model is shown in Figure 1.

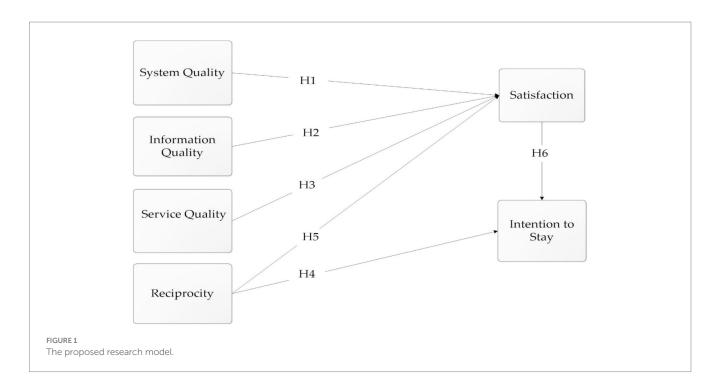
3 Hypothesis development

The DeLone and McLean model identifies "system quality, information quality, and service quality" as key attributes of IS success (DeLone and McLean, 1992, 2003; Petter et al., 2008; Urbach and Müller, 2012). System quality is related to the performance of an

information system, including response time, navigation, dependability, and convenience, while information quality describes the information attributes such as being accurate, relevant, timely and comprehensive (Gao and Bai, 2014). Service quality is defined as the degree of assistance received from IS staff, and it is evaluated using measures like empathy, assurance, and responsiveness (DeLone and McLean, 2003).

Existing literature often discusses information quality and system quality together, sometimes neglecting service quality. Iranmanesh et al. (2022) examined system quality and information quality in context of WhatsApp. In their study, they found that information quality exerts a positive influence on user satisfaction. Conversely, their study signified system quality does not influence user satisfaction, this even though, according to Hong et al., (2013), it is considered a technical component of IS that collaborates with the social aspect of IS to collectively shape user intention to use social media software. Recent research by Al-Rahmi et al. (2021) confirms a positive link between information quality, system quality, and user intention to use social media software. According to this study, user intention is positively impacted by user satisfaction. Gao and Bai (2014) highlight that user satisfaction mediates the relationship between information/ system quality and user intention to use, acting as a key driver of sustained usage. Users are thus motivated to adopt and utilize systems that offer optimal technical efficiency and expected accuracy (Azzahra et al., 2023).

Studies examining the impact of IS dimensions (system quality, information quality, service quality) on user satisfaction and usage intention show inconsistent results. This inconsistency may be partly explained by the different research domains where these studies are conducted. For example, a recent study in the context of student information systems found that information quality, system quality, and service quality did not positively influence user satisfaction (Çelik and Ayaz, 2022). In contrast, Safitri et al. (2020) found a significant relationship of the same three constructs with user satisfaction and



usage intention within the context of academic information systems. Similar findings are available in in eLearning context (Almaiah and Alismaiel, 2019; Efiloğlu Kurt, 2019; Al Mulhem, 2020; Nuryanti et al., 2021; Dangaiso et al., 2022; Khera, 2023), and in the context of mobile learning (Srivastava et al., 2023).

H1. Higher system quality leads to higher student's satisfaction of WhatsApp Group

H2. Higher information quality leads to higher student's satisfaction of WhatsApp Group

H3. Higher service quality leads to increased student's satisfaction of WhatsApp Group

Social media facilitates content sharing, emotional expression, opinion diffusion, and audience engagement (Shwartz-Asher et al., 2020). Understanding why individuals share knowledge is crucial, and the concept of reciprocity plays a significant role in this understanding (Chen and Hung, 2010; Zhang et al., 2021). The concept of reciprocity is founded on "give and take" and the expectation of that the individual's effort will be rewarded when the roles are swapped (Di Gangi et al., 2012). The reciprocity theory states that individuals are never obligated to contribute more than others in the group, thereby addressing "the unfairness that arises from the principle of unconditional commitment" (Sugden, 1984). In addition, the level of the reciprocity has a beneficial effect on knowledge contribution in a given group (Kim et al., 2006).

This elaboration is particularly meaningful in WhatsApp groups, where the principle of reciprocity can help maintain a balanced and fair exchange of contributions among members. For English language classes, groups formed in WhatsApp outperformed conventional groups, given that they are properly guided and controlled (Farahian and Parhamnia, 2022). Likewise, graded WhatsApp assignments in courses can foster active, collaborative learning pre- and post-lectures, boosting engagement and understanding (Dahdal, 2020). Social media users with a genuine intention to share and receive information are more active in creating and sharing knowledge than those who lack purpose (Shwartz-Asher et al., 2020). Similarly, students "can understand and appreciate each other, and this reciprocal understanding can reach the point where they are willing to do everything on behalf of the other" (Tamjidyamcholo et al., 2013). While reciprocity fosters belonging (Wu et al., 2023), its absence is associated with exhaustion, burnout, and diminished commitment (Schaufeli et al., 1996; van der Ross et al., 2023). At the same, students who consider dropping out from universities has weaker sense of belonging compared to those who did not (Pedler et al., 2022). Building on this discussion, this study proposes the following hypothesis:

H4. Higher level of reciprocity leads to stronger student's intention to say at the university

Investigating the relationship between norm reciprocity and student satisfaction with their current learning institutions, this study hypothesizes a positive influence, aiming to contribute valuable insights into the dynamics of group interactions within educational settings. Studies examining both informational reciprocity and its link to student well-being (Li et al., 2015; Liu et al., 2023), and generalized reciprocity's connection to basic psychological needs (Liu et al., 2021) support this positive influence. Upholding group norms, like respecting diverse opinions and maintaining positive communication, creates a predictable and supportive environment, contributing to student satisfaction with the group dynamics. This perhaps more evident in the crisis times. For example, mutual aid groups have played a vital role in the public response to the COVID-19 pandemic (Fernandes-Jesus et al., 2021). This understanding aims to enhance insights into the nuanced relationships shaping interactions within WhatsApp group settings. Therefore, we propose the following hypothesis:

H5. Higher level of reciprocity leads to increased student's satisfaction

When universities prioritize fostering student satisfaction, they create a fertile ground for successful students who are far more likely to see their journeys through to completion. Extensive body of literature exists on this concept (Schertzer and Schertzer, 2004; Levy, 2007; Gaskell, 2009; Lee and Choi, 2013; Arizzi et al., 2020). Higher education is increasingly assumed as business-like services industries which prioritize meeting customer needs (Gruber et al., 2010; Calma and Dickson-Deane, 2020). But unlike other service industries that focus on satisfaction as target goal, universities view it as a stepping stone toward student motivation, retention, and recruitment (Schreiner, 2009). Al Hassani and Wilkins (2022) proposed a model where student satisfaction plays a central role, directly influencing two key outcomes: intention to stay and supportive intentions. Drawing upon this, we put forward the following hypothesis:

*H*6. Higher student's satisfaction leads to stronger intention to say at the university

4 Methodology

4.1 Data collection and sampling

This study used purposive sampling, a non-probability method that involves choosing participants based on specific criteria. Daniel (2011) highlighted that purposive sampling involves the deliberate selection of research participants who satisfy precise inclusion and exclusion criteria. This method assumes that individuals with particular experiences or backgrounds offer valuable and various perceptions on the research topic (Campbell et al., 2020). Therefore, this study employs purposive sampling, selecting final-year students who are active on WhatsApp, a popular social media platform among students as noted by Lakmali et al. (2021), to investigate the understudied topic of how reciprocity and satisfaction can lead to student retention in higher learning institutions.

To ensure an adequate sample size for the study, we employed G*Power software which is used for computing sample size and power for a number of statistical methods (Kang, 2021). Accordingly, G*Power 3.1.9.2 software, using Cohen's parameters (Cohen, 1988),

with an effect size (f²) of 0.33, alpha (error type I) of 0.05, and beta (error type II) of 0.80, suggested a minimum sample size of 309 respondents for a two-tailed independent samples t-test. An online questionnaire was developed to test the research hypothesis. Prior research as in DeLone and McLean (2003), Wasko and Faraj (2005), Tamjidyamcholo et al. (2013), Arizzi et al. (2020) was used to support the development of the questionnaire, with necessary modifications made to align with the objectives of the present study. The study population included final-year students at SIMAD University. The study specifically targeted final-year students from faculty-created and administered WhatsApp groups. The distribution of the questionnaire with 5-point Likert scale was made on December, 2023, and it lasted about one month. 309, fully-filled questionnaires were received, which were all considered to be included into the analysis. The questionnaire consisted of two sections. The first section included demographics (age, gender, marital status, education level, WhatsApp use frequency) as presented in Table 1. The second section presented questions related to study's main constructs.

4.2 Construct measurement

In this study, we employed a set of key constructs to comprehensively explore the dynamics within WhatsApp groups. The primary constructs under investigation include User Satisfaction, Reciprocity, System Quality, Information Quality, Service Quality, and Intention to Stay. The constructs and measurement items of the original questionnaire are shown in Appendix 1. To measure System and Information Quality, we adapted scales sourced from reputable sources, including (DeLone and McLean, 1992, 2003; Gable et al., 2008; Urbach and Müller, 2012; Albaom et al., 2022; Iranmanesh et al., 2022). The four-item scale for Service Quality was drawn from (DeLone and McLean, 2003; Urbach and Müller, 2012). Satisfaction

TABLE 1 Demographics.

Characteristics		Number of respondents (n = 309)	Percentage (%)	
Gender	Male	141	30.2	
	Female	61	69.8	
Age	20-24 years	188	93.1	
	25–29 years	12	5.9	
	30–40 years	1	0.5	
	41–50 years	1	0.5	
Marital status	Married	15	7.4	
	Single	187	92.6	
Educational	Undergraduate	193	95.5	
level	Master	8	4.0	
	PHD	1	0.5	
Frequency of	Frequently	45	30	
use	Rarely	30	20	
	Occasionally	14	9	
	Very frequently	61	41	

with four items was sourced from (DeLone and McLean, 1992, 2003; Urbach and Müller, 2012; Iranmanesh et al., 2022). Reciprocity was evaluated using a scale sourced from (Wasko and Faraj, 2005; Tamjidyamcholo et al., 2013; Li et al., 2023). Intention to stay was adapted from (Arizzi et al., 2020), consisting of three items for evaluation.

5 Results

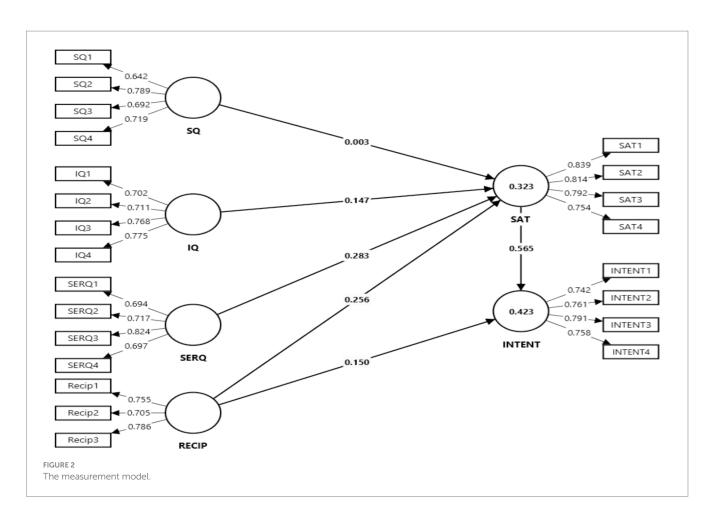
Statistical analysis was conducted using two software packages: SPSS Statistics 23 for initial data exploration and descriptive analysis, including generating respondent demographics. Subsequently, PLS-SEM was employed to assess the measurement model (Figure 2) and test the hypothesized relationships in the structural model (Figure 3). PLS-SEM also obtains solutions with smaller sample sizes compared to CB-SEM, and it is enabled by a user-friendly software tool like SmartPLS (Hair and Alamer, 2022).

5.1 The measurement model

The measurement model was developed by assessing "the reliability and validity of the constructs" following the procedures recommended by Hair et al. (2021). This assessment included internal consistency, convergent validity, and discriminant validity. In assessing internal consistency, composite reliability was preferred because it considers individual indicator reliability, making it more suitable for PLS-SEM (Hair et al., 2011). For a given construct, the Average Variance Extracted (AVE) and the indicator loadings reflect the degree of convergent validity. As shown in Table 2, all indicator loadings exceeded 0.70 on their respective constructs, with the exception of three items. Although three items had loadings below 0.70, they were retained as "their removal did not improve internal consistency or convergent validity" (Hair et al., 2011, 2021). All constructs demonstrated excellent internal consistency (composite reliability >0.70) and adequate convergent validity (AVE > 0.50). Discriminant validity requires that conceptually distinct constructs should also be statistically different (Henseler et al., 2016). The Fornell-Larcker criterion, shown in Table 3, confirms that each construct measures a distinct concept. Discriminant validity was further assessed using the Heterotrait-Monotrait (HTMT) approach, where HTMT values less than 0.85 indicate satisfactory discriminant validity (Hair et al., 2019). As shown in Table 4, all HTMT values are below 0.85, indicating that our results adequately satisfy discriminant validity using the HTMT approach (Figure 3).

5.2 Structural model

Table 5 examines the hypotheses that SQ, IQ, and SERQ affect student SAT in WhatsApp group, with RECIP posited to impact SAT and INTENT. The statistical analysis supports several relationships within this framework. The relationship between SQ and SAT was not statistically significant. However, IQ has a significant positive effect on SAT (β =0.173, *T*-value=2.693, *p*-value=0.007), indicating that higher information quality shared among WhatsApp group members



will drive their satisfaction. RECIP also positively influences INTENT (β =0.144, *T*-value=2.743, *p*-value=0.006). Additionally, SAT significantly influences INTENT (β =0.568, *T*-value=10.414, *p*-value=0.00), while RECIP exerts a positive influence on both SAT (β =0.253, *T*-value=4.284, *p*-value=0.00), and INTENT (β =0.144, *T*-value=2.743, *p*-value=0.006). Similarly, SERQ has a positive impact on SAT (β =0.284, *T*-value=4.410, *p*-value=0.00).

Two other criteria evaluated for the structural model are *R*-Square and *F*-Square. *R*-square, a measure of a model's explanatory power, has a range of values between 0 and 1. Higher values indicate a greater ability to explain the variance in the dependent variable (Urbach and Ahlemann, 2010). Chin (1998) provides guidelines for interpreting *R*-square values: 0.670 or higher is substantial, around 0.333 is average, and 0.190 or below is weak. The adjusted *R*-square values for INTENT and SAT are 0.425 and 0.321, respectively. This means that 42.5% of the variance in INTENT is explained by the independent variables SAT and RECIP. Similarly, 32.1% of the variance in SAT is explained by the independent variables SQ, IQ, and SERQ.

F-square measures the level of effect of an independent variable on a dependent variable in a structural model. Cohen (1988) proposed that F-square values of 0.02, 0.15, and 0.35 represent small, medium, and large effects, respectively. In our analysis, SAT demonstrates a substantial effect on INTENT (0.435). RECIP exerts a small effect on both SAT (0.064) and INTENT (0.028). SERQ displays a small to medium effect on SAT (0.134), while IQ has minor effects on SAT (0.021). SQ, on the other hand, exhibits no effect on SAT (0.000).

5.3 Indirect effects

Table 6 shows the analysis of indirect effects on intention to stay (INTENT). IQ (β =0.084, *T*-value=2.317, *p*-value=0.021), RECIP (β =0.146, *T*-value=4.097, *p*-value=0.000), and SERQ (β =0.161, *T*-value=3.878, *p*-value=0.000) all have significant and positive indirect effects on INTENT. Higher levels of each factor contribute to increased user satisfaction, ultimately leading to a greater likelihood of user retention. However, SQ shows no significant indirect effect on INTENT (β =0.000, *T*-value=0.006, *p*-value=0.995).

6 Discussion

The present study aimed to investigate the impacts of WhatsApp groups on student satisfaction and their intention to stay at the university, utilizing the Delone and McLean IS Success Model along with the incorporation of reciprocity. A research model was proposed, followed by the development of a questionnaire specifically designed for testing the model. PLS-SEM was then employed to validate and analyze the proposed model. Our findings revealed a nuanced understanding of the relationships between various constructs. According to the analysis results, H1, which posited a higher positive relationship between system quality (SQ) and satisfaction (SAT), was rejected (β value = 0.041, *T*-value= 0.718, *p*-value = 0.473). This finding aligns with a previous study by Iranmanesh et al. (2022), which similarly demonstrated

TABLE 2 Construct validity and reliability.

Constructs	Items	Loadings	Mean	Composite reliability	AVE
INTENT	INTENT1	0.747	3.489	0.848	0.582
	INTENT2	0.780	3.981		
	INTENT3	0.775	3.854		
	INTENT4	0.774	3.463		
IQ	IQ1	0.718	3.443	0.828	0.547
	IQ2	0.738	3.498		
	IQ3	0.740	3.456		
	IQ4	0.762	3.405		
RECIP	Recip1	0.756	3.508	0.793	0.562
	Recip2	0.706	3.482		
	Recip3	0.784	3.566		
SAT	SAT1	0.839	3.599	0.877	0.641
	SAT2	0.815	3.550		
	SAT3	0.793	3.761		
	SAT4	0.753	3.443		
SERQ	SERQ1	0.688	3.819	0.824	0.540
	SERQ2	0.702	3.693		
	SERQ3	0.830	3.935		
	SERQ4	0.711	3.443		
SQ	SQ1	0.666	4.152	0.804	0.508
	SQ2	0.805	3.757		
	SQ3	0.666	3.262		
	SQ4	0.704	3.670		

TABLE 3 Discriminant validity (Fornell-Larcker criterion).

Constructs	INTENT	IQ	RECIP	SAT	SERQ	SQ
INTENT	0.763					
IQ	0.376	0.739				
RECIP	0.438	0.419	0.700			
SAT	0.633	0.394	0.463	0.800		
SERQ	0.539	0.508	0.584	0.502	0.735	
SQ	0.380	0.482	0.461	0.337	0.532	0.713

TABLE 4 Discriminant validity (HTMT).

Constructs	INTENT	IQ	RECIP	SAT	SERQ
INTENT					
IQ	0.490				
RECIP	0.603	0.592			
SAT	0.809	0.508	0.663		
SERQ	0.705	0.686	0.818	0.627	
SQ	0.526	0.692	0.686	0.450	0.711

an insignificant relationship between system quality and satisfaction. Several potential interpretations can be offered for this counterintuitive outcome. One possibility lies in the widespread adoption of WhatsApp in Somalia, potentially fostering a sense of familiarity and confidence among users. As Hsu et al. (2011) argued, user's experience with a system can diminish concerns about its technical aspects, rendering system quality less critical for overall satisfaction.

In contrast, the statistical analysis provides strong support for hypotheses H2, H3, H4, H5, and H6. H2 specifically shows a highly significant positive association between information quality (IQ) and student satisfaction (SAT). This is evidenced by a β -value of 0.173, *T*-value of 2.693, and *p*-value of 0.007. These findings are consistent with the findings of Iranmanesh et al. (2022), which highlighted the pivotal role of information in WhatsApp groups discussions. Within these groups, members freely exchange content and opinions without restrictions, and opinions, as noted by Iranmanesh et al. (2022), are subjective, and there are no clear-cut

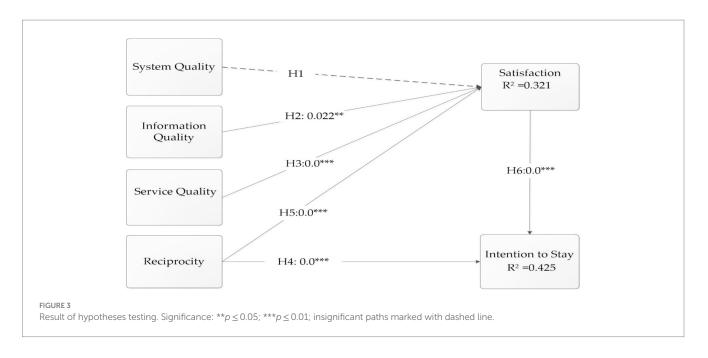


TABLE 5 Hypothesis testing.

Hypothesis	Relationship	β	<i>T</i> -value	<i>p</i> -value	Decision
H1	SQ → SAT	-0.001	0.023	0.981	Rejected
H2	IQ → SAT	0.147	2.298	0.022 (**)	Supported
Н3	SERQ → SAT	0.284	4.410	0.000 (***)	Supported
H4	RECIP → INTENT	0.144	2.743	0.006 (***)	Supported
H5	RECIP → SAT	0.253	4.284	0.000 (***)	Supported
H6	SAT \rightarrow INTENT	0.568	10.414	0.000 (***)	Supported

Significance level: ***p* < 0.05; ****p* < 0.01.

TABLE 6 User Satisfaction (SAT) mediating the effects of IQ, RECIP, SERQ, SQ on Intention to Stay (INTENT).

Relationships	β	<i>T</i> -value	<i>p</i> -values	Decision
IQ → INTEN	0.084	2.317	0.021	Supported
RECIP→ INTENT	0.146	4.097	0.000	Supported
SERQ→ INTENT	0.161	3.878	0.000	Supported
SQ → INTENT	0.000	0.006	0.995	Rejected

answers. With respect to information quality, WhatsApp content may enhance student participation and facilitate prelogical delivery (Rambe and Bere, 2013), but there remains a concern regarding its accuracy and reliability.

Numerous studies have consistently highlighted a strong link between service quality and user satisfaction (Roca et al., 2006; Wang and Chiu, 2011; Mohammadi, 2015; Chandra et al., 2019; Pham et al., 2019). This connection holds true even in mobile communication and instant messaging, as research by Oghuma et al. (2016) demonstrates that service quality significantly predicts user satisfaction. Our study corroborates these findings, demonstrating that higher service quality in WhatsApp groups leads to greater student satisfaction (β =0.39, T = 6.462, p <0.001). This emphasizes the importance of service quality in WhatsApp groups, suggesting that improving service standards can enhance student satisfaction and create a more positive learning environment.

Our findings demonstrate a positive correlation between increased student satisfaction and a stronger intention to stay at the university. This aligns with previous research by van der Ross et al. (2023) and Arizzi et al. (2020) who established a clear link between satisfaction and student retention. Similar studies (Schertzer and Schertzer, 2004; Levy, 2007; Gaskell, 2009; Lee and Choi, 2013) further support this connection. Student retention is the responsibility of higher education institutions (HEI) (Tight, 2020). Therefore, it is not surprising that student satisfaction with these institutions is highly prioritized. Benefits of student satisfaction extend even beyond retention. Research by Arizzi et al. (2020) demonstrates that satisfaction can also influence students' willingness to recommend the university to others. This highlights the potential for satisfied students to become advocates for the university, attracting new students and ultimately bolstering the university's reputation.

While student dropouts can be associated with financial constraints, family commitments, and job commitments (Nieuwoudt and Pedler, 2023), numerous studies highlight the crucial role of social factors in academic success. These include social capital (Huang, 2021; Ngoc Ton et al., 2023), a sense of belonging (Pedler et al., 2022; Crawford et al., 2024), feeling of being at home (HeavyRunner and DeCelles, 2002), and, as our study focuses on, reciprocity (Koranteng et al., 2019). Reciprocity

goes beyond simply feeling like you belong. It fosters mutual aid and support. Conversely, a lack of it can lead to exhaustion and burnout as students feel unsupported and their efforts go unrecognized (Schaufeli et al., 1996; van der Ross et al., 2023).

Considering this perspective, reciprocity- a dimension of social capital and the mutual exchange of knowledge perceived as fair by group members (Koranteng et al., 2019), was posited to have an impact on students' intention to stay at their current institution. Our findings confirmed this, demonstrating that reciprocity is highly correlated with the students' intention to stay. This is because recognizing the significance of reciprocity within the realm of student retention opens avenues for educational institutions to enhance social support structures and foster a positive communal environment, ultimately contributing to the overall well-being and success of students in higher education.

7 Conclusion and future work

WhatsApp groups in classrooms are becoming increasingly popular, facilitating easy communication and information sharing among group members. However, despite its growing popularity, the tool has not been utilized strategically for educational purposes. This study provides a novel insight: WhatsApp groups can be devised to address the problem of students dropping out from universities. Information quality, with its influence on satisfaction, underscores the importance of accurate and relevant information exchange within these groups (Iranmanesh et al., 2022). In the same way, providing quality of service to students is also considered a key determinant to satisfaction (Mohammad Salameh et al., 2018). Nevertheless, the quality of WhatsApp as a system does not pose any concerns on student satisfaction. On the other hand, students seem to be more confident and self-assured about the quality of WhatsApp application. The present study establishes a robust connection between satisfaction and students' intention to stay at the university, aligning with broader literature on the positive correlation between satisfaction and retention (Schertzer and Schertzer, 2004; Levy, 2007; Gaskell, 2009; Lee and Choi, 2013). Reciprocity, a dimension of social capital, emerged as a noteworthy contributor to students' intention to stay. The mutual exchange of knowledge perceived as fair by group members played a pivotal role, emphasizing the importance of reciprocity in fostering commitment and preventing exhaustion and burnout.

The findings of this research have practical implications for educational institutions. *First*, educators can play a pivotal role in ensuring high-quality information within WhatsApp groups. This might involve providing curated resources, facilitating discussions around credible sources, and discouraging the spread of misinformation. *Second*, strategies to enhance service quality within these groups could involve establishing clear group norms, assigning dedicated administrators to manage discussions and address concerns, and ensuring prompt responses to student inquiries. *Third*, encouraging active participation, peer-to-peer learning, and knowledge sharing activities can further strengthen the sense of community and reciprocity within WhatsApp groups.

This study offers valuable insights, but limitations exist. The context of SIMAD University and potential cultural impact warrant

further exploration. Future research could investigate these dynamics in different cultural and institutional settings, particularly focusing on how cultural factors interact with the identified influences on student retention.

Data availability statement

The original contributions presented in the study are included in the article/supplementary material, further inquiries can be directed to the corresponding author.

Ethics statement

Ethical approval was not required for the study involving human participants in accordance with the local legislation and institutional requirements. Written informed consent for participation was not required for this study in accordance with the national legislation and the institutional requirements.

Author contributions

IA: Writing – original draft, Writing – review & editing. MM: Conceptualization, Writing – review & editing. YA: Writing – review & editing, Methodology.

Funding

The author(s) declare that no financial support was received for the research, authorship, and/or publication of this article.

Conflict of interest

The authors declare that the research was conducted in the absence of any commercial or financial relationships that could be construed as a potential conflict of interest.

Publisher's note

All claims expressed in this article are solely those of the authors and do not necessarily represent those of their affiliated organizations, or those of the publisher, the editors and the reviewers. Any product that may be evaluated in this article, or claim that may be made by its manufacturer, is not guaranteed or endorsed by the publisher.

Supplementary material

The Supplementary material for this article can be found online at: https://www.frontiersin.org/articles/10.3389/feduc.2024.1385278/ full#supplementary-material

10.3389/feduc.2024.1385278

References

Addison, L., and Williams, D. (2023). Predicting student retention in higher education institutions (HEIs). *High. Educ. Skills Work-Based Learn.* 13, 865–885. doi: 10.1108/HESWBL-12-2022-0257

Afful, B., and Akrong, R. (2020). WhatsApp and academic performance among undergraduate students in Ghana: evidence from the university of cape coast. *J. Educ. Bus.* 95, 288–296. doi: 10.1080/08832323.2019.1644276

Ahmad, R., Mahmud, M. M., Yaacob, Y., and A'seri, M. S. M. (2023). The role of WhatsApp group to support post pandemic teaching and learning. 10th International Conference on Electrical and Electronics Engineering (ICEEE).

Al Hassani, A. A., and Wilkins, S. (2022). Student retention in higher education: the influences of organizational identification and institution reputation on student satisfaction and behaviors. *Int. J. Educ. Manag.* 36, 1046–1064,

Al Mulhem, A. (2020). Investigating the effects of quality factors and organizational factors on university students' satisfaction of e-learning system quality. *Cogent Educ.* 7:1787004. doi: 10.1080/2331186X.2020.1787004

Albaom, M. A., Sidi, F., Jabar, M. A., Abdullah, R., Ishak, I., Yunikawati, N. A., et al. (2022). The moderating role of personal innovativeness in tourists' intention to use web 3.0 based on updated information systems success model. *Sustain. For.* 14:13935. doi: 10.3390/su142113935

Aldholay, A., Isaac, O., Abdullah, Z., Abdulsalam, R., and Al-Shibami, A. H. (2018). An extension of Delone and McLean IS success model with self-efficacy: online learning usage in Yemen. *Int. J. Inform. Learn. Technol.* 35, 285–304. doi: 10.1108/IJILT-11-2017-0116

Al-Fraihat, D., Joy, M., and Sinclair, J. (2020). Evaluating E-learning systems success: an empirical study. *Comput. Hum. Behav.* 102, 67–86. doi: 10.1016/j.chb.2019.08.004

Ali, M., Yaacob, R. A. I. B. R., al-Amin Bin Endut, M. N., and Langove, N. U. (2017). Strengthening the academic usage of social media: an exploratory study. *J. King Saud Univ. Comp. Inform. Sci.* 29, 553–561. doi: 10.1016/j.jksuci.2016.10.002

Almaiah, M. A., and Alismaiel, O. A. (2019). Examination of factors influencing the use of mobile learning system: an empirical study. *Educ. Inf. Technol.* 24, 885–909. doi: 10.1007/s10639-018-9810-7

Al-Rahmi, A. M., Shamsuddin, A., Alturki, U., Aldraiweesh, A., Yusof, F. M., Al-Rahmi, W. M., et al. (2021). The influence of information system success and technology acceptance model on social media factors in education. *Sustain. For*. 13:7770. doi: 10.3390/su13147770

Arizzi, G., Breitenreiter, J., Khalsa, R., Iyer, R., Babin, L. A., and Griffin, M. (2020). Modeling business student satisfaction: utilitarian value and hedonic value as drivers of satisfaction. *Mark. Educ. Rev.* 30, 196–207. doi: 10.1080/10528008.2020.1822186

Aslam, M. M. H., Shahzad, K., Syed, A. R., and Ramish, A. (2013). Social capital and knowledge sharing as determinants of academic performance. *J. Behav. Appl. Manag.* 15, 25–41. doi: 10.21818/001c.17935

Azzahra, S. F., Ramadani, L., and Rahmad, B. (2023). Integrating System Quality, Information Quality, and Service Quality for Evaluating IS Quality. *Proceedings of the International Conference on Enterprise and Industrial Systems (ICOEINS 2023)*, 270, 217–229. doi: 10.2991/978-94-6463-340-5_19

Bakker, G. D., Sloep, P., and Jochems, W. (2007). Students and instant messaging: a survey of current use and demands for higher education. *Research in Learning Technology*, 15. doi: 10.3402/rlt.v15i2.10917

Bean, J. P., and Kuh, G. D. (1984). The reciprocity between student-faculty informal contact and academic performance of university undergraduate students. *Res. High. Educ.* 21, 461–477. doi: 10.1007/BF00992637

Bouhnik, D., and Deshen, M. (2014). WhatsApp goes to school: Mobile instant messaging between teachers and students. *J. Inform. Technol. Educ. Res.* 13, 217–231. doi: 10.28945/2051

Bowling, N. A., Beehr, T. A., and Swader, W. M. (2005). Giving and receiving social support at work: the roles of personality and reciprocity. *J. Vocat. Behav.* 67, 476–489. doi: 10.1016/j.jvb.2004.08.004

Calma, A., and Dickson-Deane, C. (2020). The student as customer and quality in higher education. *Int. J. Educ. Manag.* 34, 1221–1235.

Campbell, N. F. (2008). Social Software in Libraries: Building Collaboration, Communication, and Community Online. *Collection Management*, 33, 253–255. doi: 10.1080/01462670802045723

Campbell, S., Greenwood, M., Prior, S., Shearer, T., Walkem, K., Young, S., et al. (2020). Purposive sampling: complex or simple? Research case examples. *J. Res. Nurs.* 25, 652–661. doi: 10.1177/1744987120927206

Çelik, K., and Ayaz, A. (2022). Validation of the Delone and McLean information systems success model: a study on student information system. *Educ. Inf. Technol.* 27, 4709–4727. doi: 10.1007/s10639-021-10798-4

Chandra, T., Hafni, L., Chandra, S., Purwati, A. A., and Chandra, J. (2019). The influence of service quality, university image on student satisfaction and student loyalty. *BIJ* 26, 1533–1549. doi: 10.1108/BIJ-07-2018-0212

Chen, C.-J., and Hung, S.-W. (2010). To give or to receive? Factors influencing members' knowledge sharing and community promotion in professional virtual communities. *Inf. Manag.* 47, 226–236. doi: 10.1016/j.im.2010.03.001

Cheung, C. M. K., Lee, M. K. O., and Lee, Z. W. Y. (2013). Understanding the continuance intention of knowledge sharing in online communities of practice through the post-knowledge-sharing evaluation processes. J. Am. Soc. Inf. Sci. Technol. 64, 1357–1374. doi: 10.1002/asi.22854

Chin, W. W. (1998). The partial least squares approach to structural equation modeling. *Mod. Methods Bus. Res.* 295, 295–336,

Chugh, R., and Joshi, M. (2020). "Challenges of knowledge management amidst rapidly evolving tools of social media" in *Information diffusion management and knowledge sharing: Breakthroughs in research and practice* (IGI Global).

Cohen, J. (1988). Statistical power analysis for the behavioral sciences. 2nd Edn. Erlbaum: Hillsdale, NJ.

Crawford, J., Allen, K.-A., Sanders, T., Baumeister, R., Parker, P., Saunders, C., et al. (2024). Sense of belonging in higher education students: an Australian longitudinal study from 2013 to 2019. *Stud. High. Educ.* 49, 395–409. doi: 10.1080/03075079.2023.2238006

Dahdal, S. (2020). Using the WhatsApp social media application for active learning. *J. Educ. Technol. Syst.* 49, 239–249. doi: 10.1177/0047239520928307

Dangaiso, P., Makudza, F., and Hogo, H. (2022). Modelling perceived e-learning service quality, student satisfaction and loyalty. A higher education perspective. *Cog. Educ.* 9:2145805. doi: 10.1080/2331186X.2022.2145805

Daniel, J. (2011). Sampling essentials: practical guidelines for making sampling choices: Sage Publications.

DeLone, W. H., and McLean, E. R. (1992). Information systems success: the quest for the dependent variable. *Inf. Syst. Res.* 3, 60–95. doi: 10.1287/isre.3.1.60

DeLone, W. H., and McLean, E. R. (2003). The DeLone and McLean model of information systems success: a ten-year update. *J. Manag. Inf. Syst.* 19, 9–30. doi: 10.1080/07421222.2003.11045748

Di Gangi, P. M., Wasko, M. M., and Tang, X. (2012). Would you share?: examining knowledge type and communication channel for knowledge sharing within and across the organizational boundary. *Int. J. Knowl. Manag.* 8, 1–21. doi: 10.4018/jkm.2012010101

Dominguez, N. (2023). "Reciprocal mentoring for students and staff in higher education" in *Reciprocal mentoring* (Taylor and Francis). 103-134.

Efiloğlu Kurt, Ö. (2019). Examining an e-learning system through the lens of the information systems success model: empirical evidence from Italy. *Educ. Inf. Technol.* 24, 1173–1184. doi: 10.1007/s10639-018-9821-4

Enakrire, R. T., and Kehinde, F. J. (2022). WhatsApp application for teaching and learning in higher education institutions. *Library Hi Tech News*. doi: 10.1108/LHTN-07-2022-0088

Farahian, M., and Parhamnia, F. (2022). Knowledge sharing through WhatsApp: does it promote EFL teachers' reflective practice? *J. Appl. Res. High. Educ.* 14, 332–346. doi: 10.1108/JARHE-12-2020-0456

Fernandes-Jesus, M., Mao, G., Ntontis, E., Cocking, C., McTague, M., Schwarz, A., et al. (2021). More than a COVID-19 response: sustaining mutual aid groups during and beyond the pandemic. *Front. Psychol.* 12:716202. doi: 10.3389/fpsyg.2021.716202

Figueroa Jacinto, R., and Arndt, S. (2018). Prevalence of the use of mobile instant messaging applications: the need to assess their usage in human factors investigations. *Proc. Hum. Fact. Ergonom. Soc. Annu. Meet.* 62, 406–410. doi: 10.1177/1541931218621093

Gable, G. G., Sedera, D., and Chan, T. (2008). Re-conceptualizing information system success: the IS-impact measurement model. J. Assoc. Inf. Syst. 9, 377–408. doi: 10.17705/1jais.00164

Gao, L., and Bai, X. (2014). An empirical study on continuance intention of mobile social networking services: integrating the IS success model, network externalities and flow theory. *Asia Pac. J. Mark. Logist.* 26, 168–189. doi: 10.1108/APJML-07-2013-0086

Gaskell, A. (2009). Student satisfaction and retention: are they connected? J. Open Dist. e-learning 24, 193–196.

Gazit, T., and Aharony, N. (2018). Factors explaining participation in WhatsApp groups: an exploratory study. *Aslib J. Inf. Manag.* 70, 390–413. doi: 10.1108/AJIM-03-2018-0053

Gillen-O'Neel, C. (2021). Sense of belonging and student engagement: a daily study of first-and continuing-generation college students. *Res. High. Educ.* 62, 45–71. doi: 10.1007/s11162-019-09570-y

Goldie, J. G. S. (2016). Connectivism: a knowledge learning theory for the digital age? Med. Teach. 38, 1064–1069. doi: 10.3109/0142159X.2016.1173661

Gruber, T., Fuß, S., Voss, R., and Gläser-Zikuda, M. (2010). Examining student satisfaction with higher education services: using a new measurement tool. *Int. J. Public Sect. Manag.* 23, 105–123. doi: 10.1108/09513551011022474

Hair, J., and Alamer, A. (2022). Partial least squares structural equation modeling (PLS-SEM) in second language and education research: guidelines using an applied example. *Res. Methods Appl. Linguist.* 1:100027. doi: 10.1016/j.rmal.2022.100027

Hair, J. F. Jr., Hult, G. T. M., Ringle, C. M., Sarstedt, M., Danks, N. P., Ray, S., et al. (2021). "Evaluation of reflective measurement models" in *Partial least squares structural equation modeling (PLS-SEM) using R: a workbook.*

Hair, J. F., Ringle, C. M., and Sarstedt, M. (2011). PLS-SEM: indeed a silver bullet. J. Mark. Theory Pract. 19, 139–152. doi: 10.2753/MTP1069-6679190202

Hair, J. F., Risher, J. J., Sarstedt, M., and Ringle, C. M. (2019). When to use and how to report the results of PLS-SEM. *Eur. Bus. Rev.* 31, 2–24. doi: 10.1108/EBR-11-2018-0203

Hausmann, L. R. M., Schofield, J. W., and Woods, R. L. (2007). Sense of belonging as a predictor of intentions to persist among African American and white first-year college students. *Res. High. Educ.* 48, 803–839. doi: 10.1007/s11162-007-9052-9

HeavyRunner, I., and DeCelles, R. (2002). Family education model: meeting the student retention challenge. *Journal of American Indian Education*, 59, 29–37.

Henseler, J., Hubona, G., and Ray, P. A. (2016). Using PLS path modeling in new technology research: updated guidelines. *Ind. Manag. Data Syst.* 116, 2–20. doi: 10.1108/IMDS-09-2015-0382

Hong, J., Lee, O.-K., and Suh, W. (2013). A study of the continuous usage intention of social software in the context of instant messaging. *Online Inf. Rev.* 37, 692–710. doi: 10.1108/OIR-08-2011-0144

Hou, A. C. Y. (2015). Switching motivations on instant messaging: a study based on two factor theory. Multidisciplinary Social Networks Research: Second International Conference, MISNC 2015, Matsuyama, Japan, September 1–3, 2015. Proceedings 2, 3–15

Hsieh, S. H., and Tseng, T. H. (2017). Playfulness in mobile instant messaging: examining the influence of emoticons and text messaging on social interaction. *Comput. Hum. Behav.* 69, 405–414. doi: 10.1016/j.chb.2016.12.052

Hsu, M.-H., Chang, C.-M., and Yen, C.-H. (2011). Exploring the antecedents of trust in virtual communities. *Behav. Inform. Technol.* 30, 587–601. doi: 10.1080/0144929X.2010.549513

Huang, C.-H. (2021). Exploring the continuous usage intention of online learning platforms from the perspective of social capital. *Information* 12:141. doi: 10.3390/info12040141

Huang, H.-H., and Lin, C.-N. (2023). Influencing factors of mobile instant messaging applications between single-and multi-platform use cases. *Comp. Stand. Interf.* 83:103658. doi: 10.1016/j.csi.2022.103658

Iranmanesh, M., Annamalai, N., Kumar, K. M., and Foroughi, B. (2022). Explaining student loyalty towards using WhatsApp in higher education: an extension of the IS success model. *Electron. Libr.* 40, 196–220. doi: 10.1108/EL-08-2021-0161

Kang, H. (2021). Sample size determination and power analysis using the G^* power software. *Educational Evaluation for Health Professions*, 18, 17. doi: 10.3352/jeehp.2021.18.17

Kaplan, A. M., and Haenlein, M. (2010). Users of the world, unite! The challenges and opportunities of social media. *Bus. Horiz.* 53, 59–68. doi: 10.1016/j.bushor.2009.09.003

Khera, D. (2023). "Investigation of students' intention and related determinants for E-learning continuance in education after COVID-19" in *The role of sustainability and artificial intelligence in education improvement* (Chapman and Hall/CRC). 42–65.

Kim, J., Lee, S. M., and Olson, D. L. (2006). Knowledge sharing: effects of cooperative type and reciprocity level. Int. J. Knowl. Manag. 2, 1–16. doi: 10.4018/jkm.2006100101

Kim, Y. K., and Sax, L. J. (2017). "The impact of college students' interactions with faculty: a review of general and conditional effects" in *Higher education: Handbook of theory and research: Published under the sponsorship of the Association for Institutional Research (AIR) and the Association for the Study of higher education (ASHE).*

Koranteng, F. N., Wiafe, I., and Kuada, E. (2019). An empirical study of the relationship between social networking sites and students' engagement in higher education. *J. Educ. Comput. Res.* 57, 1131–1159. doi: 10.1177/0735633118787528

Kropotkin, P. (1902). Mutual aid: A factor of evolution London. Current Edition.

Lakmali, A. A. I., Abeysekera, N., and Silva, D. A. C. S. (2021). Effectiveness of customer social participation for academic purposes: a case of informal WhatsApp groups. *Asian Assoc. Open Univers. J.* 16, 326–343. doi: 10.1108/AAOUJ-08-2021-0093

Lee, Y., and Choi, J. (2013). A structural equation model of predictors of online learning retention. *Internet High. Educ.* 16, 36–42. doi: 10.1016/j.iheduc.2012.01.005

Levy, Y. (2007). Comparing dropouts and persistence in e-learning courses. *Comput. Educ.* 48, 185–204. doi: 10.1016/j.compedu.2004.12.004

Li, Y., Hu, Y., and Yang, S. (2023). Understanding social media users' engagement intention toward emergency information: the role of experience and information usefulness in a reciprocity framework. *Inf. Technol. People* 36, 1459–1483. doi: 10.1108/ ITP-10-2021-0753

Li, J., Zhang, S., and Ao, W. (2023). Why is instant messaging not instant? Understanding users' negative use behavior of instant messaging software. *Comput. Hum. Behav.* 142:107655. doi: 10.1016/j.chb.2023.107655

Li, X., Zhang, J. X., and Zhang, Z. (2015). The effect of reciprocity dispositions on satisfaction with life in college students: gratitude as a mediator. *Chin. J. Clin. Psych.* 23, 129–132.

Liu, P. L., Huang, V., Zhan, M., and Zhao, X. (2023). "Nice you share in return": informational sharing, reciprocal sharing, and life satisfaction amid COVID-19 pandemic. *Soc. Indic. Res.* 165, 453–471. doi: 10.1007/s11205-022-03023-3

Liu, Y., Zhu, N., Zhang, J., and Raza, J. (2021). Does organizational reciprocity improve employees' motivation? The mediating role of basic psychological need satisfaction. *Curr. Psychol.* 40, 3136–3150. doi: 10.1007/s12144-020-00984-x

Luaran, J., Jain, J., and Abd Rahman, N. (2016). The use of whatsapp group in classrelated information sharing through academic discussion/Johan@ Eddy Luaran, jasmine Jain and Norilyani Abd Rahman. *Int. J. E-Learn. High. Educ.* 4, 176–194.

Mohammad Salameh, A. A., Ahmad, H., Zulhumadi, F., and Abubakar, F. M. (2018). Relationships between system quality, service quality, and customer satisfaction: M-commerce in the Jordanian context. *J. Syst. Inf. Technol.* 20, 73–102. doi: 10.1108/ JSIT-03-2017-0016

Mohammadi, H. (2015). Investigating users' perspectives on e-learning: an integration of TAM and IS success model. *Comput. Hum. Behav.* 45, 359–374. doi: 10.1016/j. chb.2014.07.044

Ngoc Ton, H. N., Shumshunnahar, M., Nhat Tu, T. N., and Nguyen, P. T. (2023). Revisiting social capital and knowledge sharing processes in tertiary education: Vietnamese and Bangladeshi students as target populations. *Cogent Soc. Sci.* 9:2186579. doi: 10.1080/23311886.2023.2186579

Nieuwoudt, J. E., and Pedler, M. L. (2023). Student retention in higher education: why students choose to remain at university. *J. Coll. Stud. Retent. Res. Theory Pract.* 25, 326–349. doi: 10.1177/1521025120985228

Nuryanti, Y., Hutagalung, D., Nadeak, M., Abadiyah, S., and Novitasari, D. (2021). Understanding the links between system quality, information quality, service quality, and user satisfaction in the context of online learning. *Int. J. Soc. Manag. Stud.* 2, 54–64.

Oghuma, A. P., Libaque-Saenz, C. F., Wong, S. F., and Chang, Y. (2016). An expectation-confirmation model of continuance intention to use mobile instant messaging. *Telematics Inform.* 33, 34–47. doi: 10.1016/j.tele.2015.05.006

Pang, S., Bao, P., Hao, W., Kim, J., and Gu, W. (2020). Knowledge sharing platforms: an empirical study of the factors affecting continued use intention. *Sustain. For.* 12:2341. doi: 10.3390/su12062341

Pedler, M. L., Willis, R., and Nieuwoudt, J. E. (2022). A sense of belonging at university: student retention, motivation and enjoyment. J. Furth. High. Educ. 46, 397–408. doi: 10.1080/0309877X.2021.1955844

Peramunugamage, A., Ratnayake, U. W., and Karunanayaka, S. P. (2023). Systematic review on mobile collaborative learning for engineering education. *J. Comput. Educ.* 10, 83–106. doi: 10.1007/s40692-022-00223-1

Petter, S., DeLone, W., and McLean, E. (2008). Measuring information systems success: models, dimensions, measures, and interrelationships. *Eur. J. Inf. Syst.* 17, 236–263. doi: 10.1057/ejis.2008.15

Pham, L., Limbu, Y. B., Bui, T. K., Nguyen, H. T., and Pham, H. T. (2019). Does e-learning service quality influence e-learning student satisfaction and loyalty? Evidence from Vietnam. *Int. J. Educ. Technol. High. Educ.* 16, 1–26. doi: 10.1186/s41239-019-0136-3

Pimmer, C., Abiodun, R., Daniels, F., and Chipps, J. (2019). "I felt a sense of belonging somewhere". Supporting graduates' job transitions with WhatsApp groups. *Nurse Educ. Today* 81, 57–63. doi: 10.1016/j.nedt.2019.06.010

Pimmer, C., Brühlmann, F., Odetola, T. D., Dipeolu, O., Oluwasola, O., Jäger, J., et al. (2021). WhatsApp for mobile learning. Effects on knowledge, resilience and isolation in the school-to-work transition. *Internet High. Educ.* 50:100809. doi: 10.1016/j. iheduc.2021.100809

Quan-Haase, A. (2008). Instant messaging on campus: use and integration in university students' everyday communication. *Inf. Soc.* 24, 105–115. doi: 10.1080/01972240701883955

Rambe, P., and Bere, A. (2013). Using mobile instant messaging to leverage learner participation and transform pedagogy at a South African University of Technology. *Br. J. Educ. Technol.* 44, 544–561. doi: 10.1111/bjet.12057

Robinson, L., Behi, O., Corcoran, A., Cowley, V., Cullinane, J., Martin, I., et al. (2015). Evaluation of Whatsapp for promoting social presence in a first year undergraduate radiography problem-based learning group. *J. Med. Imag. Radiat. Sci.* 46, 280–286. doi: 10.1016/j.jmir.2015.06.007

Roca, J. C., Chiu, C.-M., and Martínez, F. J. (2006). Understanding e-learning continuance intention: an extension of the technology acceptance model. *Int. J. Hum. Comp. Stud.* 64, 683–696. doi: 10.1016/j.ijhcs.2006.01.003

Safitri, E. M., Pratama, A., Furqon, M. A., Mukhlis, I. R., and Faroqi, A. (2020). Interaction effect of system, information and service quality on intention to use and user satisfaction. 2020 6th Information Technology International Seminar (ITIS).

Schaufeli, W. B., Dierendonck, D.Van, and Gorp, K.Van. (1996). Burnout and reciprocity: towards a dual-level social exchange model. *Work Stress*, 10, 225–237. doi: 10.1080/02678379608256802

Schertzer, C. B., and Schertzer, S. M. B. (2004). Student satisfaction and retention: a conceptual model. J. Mark. High. Educ. 14, 79–91. doi: 10.1300/J050v14n01_05

Schreiner, L. A. (2009). Linking student satisfaction and retention. Coralville, IA: Noel-Levitz.

Shwartz-Asher, D., Chun, S., Adam, N. R., and Snider, K. L. G. (2020). Knowledge sharing behaviors in social media. *Technol. Soc.* 63:101426. doi: 10.1016/j. techsoc.2020.101426

Siemens, G. (2007). Connectivism: creating a learning ecology in distributed environments. Didactics of Microlearning. *Concep. Discours. Examp.*, 53–68.

So, S. (2016). Mobile instant messaging support for teaching and learning in higher education. *Internet High. Educ.* 31, 32–42. doi: 10.1016/j.iheduc.2016.06.001

Srivastava, K., Kumar, M., Verma, R., and Maurya, P. (2023). "Assessment of quality attributes of Mobile learning applications on students' satisfaction" in *Architecture and technological advancements of education 4.0* (IGI Global). 155–177.

Suárez-Lantarón, B., Deocano-Ruíz, Y., García-Perales, N., and Castillo-Reche, I. S. (2022). The educational use of WhatsApp. Sustain. For. 14:10510. doi: 10.3390/su141710510

Sugden, R. (1984). Reciprocity: the supply of public goods through voluntary contributions. *Econ. J.* 94, 772–787. doi: 10.2307/2232294

Tamjidyamcholo, A., Bin Baba, M. S., Tamjid, H., and Gholipour, R. (2013). Information security–professional perceptions of knowledge-sharing intention under self-efficacy, trust, reciprocity, and shared-language. *Comput. Educ.* 68, 223–232. doi: 10.1016/j.compedu.2013.05.010

Tang, N.-H., and Lee, Y.-C. (2015). A comparative study on user loyalty of mobileinstant messaging services: Korea and Vietnam (research in Progress). Proceedings of the 17th International Conference on Electronic Commerce 2015, 1–8.

Thompson, A. A. (2022). Using a class WhatsApp[™] group with EAP students: Sense of community, benefits, and challenges. University of Florida. Available at: https://www.proquest.com/docview/2679724595/344D9D61B9394074PQ/13

Tight, M. (2020). Student retention and engagement in higher education. J. Furth. High. Educ. 44, 689–704. doi: 10.1080/0309877X.2019.1576860

Ujakpa, M. M., Heukelman, D., Lazarus, V. K., Neiss, P., and Rukanda, G. D. (2018). Using WhatsApp to support communication in teaching and learning. 2018 IST-Africa Week Conference (IST-Africa).

Urbach, N., and Ahlemann, F. (2010). Structural equation modeling in information systems research using partial least squares. J. Inform. Technol. Theory Appl. 11, 5–40.

Urbach, N., and Müller, B. (2012). "The updated DeLone and McLean model of information systems success" in *Information systems theory* (Springer). 1–18.

van der Ross, M. R., Olckers, C., and Schaap, P. (2023). Crossover of engagement among academic staff and students during COVID-19. *Psychol. Res. Behav. Manag.* 16, 3121–3137. doi: 10.2147/PRBM.S416739

Wang, H. C., and Chiu, Y. F. (2011). Assessing e-learning 2.0 system success. *Comput. Educ.* 57, 1790–1800. doi: 10.1016/j.compedu.2011.03.009

Wasko, M. M., and Faraj, S. (2005). Why should I share? Examining social capital and knowledge contribution in electronic networks of practice. *MIS Q.* 29, 35–57. doi: 10.2307/25148667

Whitworth, B., and De Moor, A. (2003). Legitimate by design: towards trusted sociotechnical systems. *Behav. Inform. Technol.* 22, 31–51. doi: 10.1080/01449290301783

Wu, J.-J., Lien, C.-H., Wang, T., and Lin, T.-W. (2023). Impact of social support and reciprocity on consumer well-being in virtual medical communities. *INQUIRY: The Journal of Health Care Organization, Provision, and Financing* 60:00469580231155290.

Wu, H., Shen, J., Reeves, P., Zheng, Y., Ryan, L., and Anderson, D. (2024). The relationship between reciprocal school-to-school collaboration and student academic achievement. *Educ. Manag. Admin. Leadersh.* 52, 75–98. doi: 10.1177/17411432211064436

Yuan, C.-H., and Wu, Y. J. (2020). Mobile instant messaging or face-to-face? Group interactions in cooperative simulations. *Comput. Hum. Behav.* 113:106508. doi: 10.1016/j.chb.2020.106508

Zhang, J., Ma, Y., and Lyu, B. (2021). Relationships between user knowledge sharing in virtual community with community loyalty and satisfaction. *Psychol. Res. Behav. Manag.* 14, 1509–1523. doi: 10.2147/PRBM.S331132

Zheng, Y., Zhao, K., and Stylianou, A. (2013). The impacts of information quality and system quality on users' continuance intention in information-exchange virtual communities: an empirical investigation. *Decis. Support. Syst.* 56, 513–524. doi: 10.1016/j.dss.2012.11.008